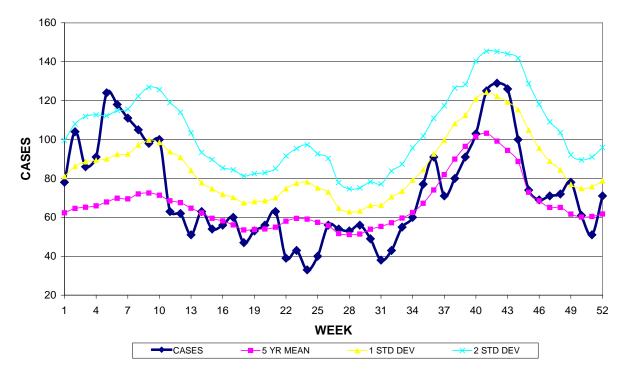
INFECTION CONTROL DEPARTMENT 'GUAM MEMORIAL HOSPITAL AUTHORITY GUAM EPIDEMIOLOGY NEWSLETTER

REPORT FOR WEEK ENDING: 12/31/2011 (Reporting week 2011-52)

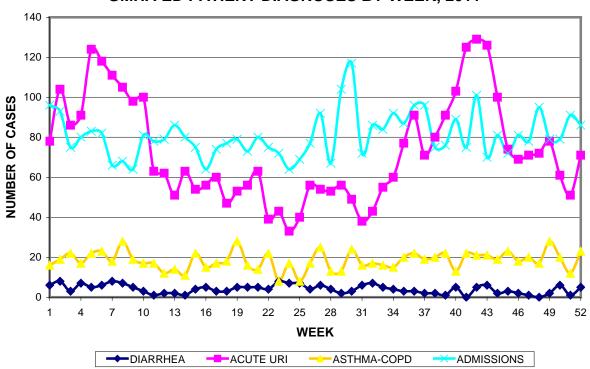
GUAM REPORTS

GUAM ACUTE RESPIRATORY INFECTION SURVEILLANCE 2011; GMHA-EMERGENCY DEPARTMENT PATIENTS BY WEEK SEEN



GUAM SYNDROMIC DISEASE SURVEILLANCE

GMHA-ED PATIENT DIAGNOSES BY WEEK, 2011

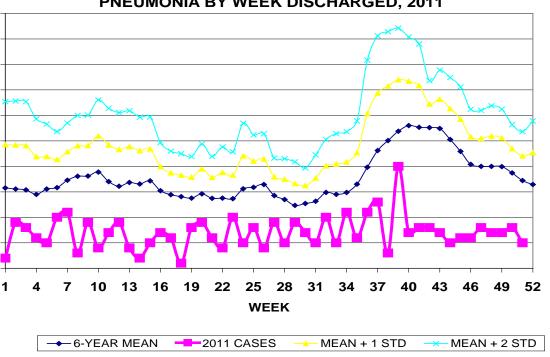


MEDICAL RECORDS AND INFECTION CONTROL DEPARTMENTS GUAM MEMORIAL HOSPITAL AUTHORITY

HOSPITAL INPATIENT DISCHARGES WITH A DIAGNOSIS OF PNEUMONIA BY WEEK DISCHARGED. 2011

50454035

PNEUMONIA CASES



GUAM SENTINEL PHYSICIAN INFLUENZA SURVEILLANCE

REPORTS OF INFLUENZA OR INFLUENZA-LIKE ILLNESSES RECEIVED FOR THE WEEK ENDING 12/31/2011

Sporadic – Three cases reported by sentinel physician

(ACTIVITY LEVELS: No activity, Sporadic, Local, Regional, Widespread)

Foreign Quarantine & Enteric Diseases Section Bureau of Communicable Disease Control

Guam Department of Public Health & Social Services

H1N1 INFLUENZA SURVEILLANCE, WEEK 52, 2011

Cumulative 2011: 2 civilian & 4 military cases NO CASES OF H1N1 REPORTED FOR WEEK 52

INFECTION CONTROL DEPARTMENT GUAM MEMORIAL HOSPITAL AUTHORITY

HOSPITALIZATIONS FOR INFLUENZA A or B BY AGE AND MORBIDITY REPORTING WEEK, 2011

WEEK

AGE	43	44	45	46	47	48	49	50	51	52	TOTAL
0-4											1
5-18											
19-24											
25-49											
50-64											2
65+											
TOTAL	0	0	0	0	0	0	0	0	0	0	3

INFECTION CONTROL DEPARTMENT GUAM MEMORIAL HOSPITAL AUTHORITY

GMHA-EMERGENCY DEPARTMENT CLINICAL DIAGNOSES OF INFLUENZA OR FLU-SYNDROME BY WEEK AND PATIENT'S VILLAGE OF RESIDENCE, 2011

(Villages listed geographically from northern-most to southern-most)

WEEK

VILLAGE	43	44	45	46	47	48	49	50	51	52	TOTAL	2011 RATE
Yigo	2	0	0	0	1	0	0	1	0	1	30	130.26
Dededo	2	0	1	1	0	0	2	0	2	0	72	141.65
Tamuning	1	0	0	0	0	1	0	0	0	1	22	103.29
Barrigada	0	0	0	0	0	0	0	0	0	0	12	117.28
Mangilao	1	0	0	0	0	1	1	0	0	2	22	139.73
M-T-M	0	0	0	0	0	1	0	0	0	0	22	318.24
Hagatna	1	0	0	0	0	0	0	0	0	0	6	461.18
Agaña Hts	0	0	0	0	0	0	0	0	0	0	2	42.92
Sinajana	1	0	1	0	0	0	0	1	0	0	6	177.83
Chalan Pago- Ordot	0	0	0	2	0	0	0	0	0	0	10	142.76
Asan-Maina	0	0	0	0	0	0	0	0	0	0	0	0
Piti	0	0	0	0	0	1	0	0	0	0	1	50.76
Santa Rita	0	0	0	0	0	0	0	0	0	0	4	45.10
Agat	0	0	0	0	0	0	0	0	0	0	5	74.75
Yona	1	0	0	0	0	0	0	0	0	0	13	169.54
Talofofo	0	0	0	0	0	1	0	0	0	0	6	157.81
Inarajan	0	0	0	0	0	0	0	0	0	0	4	110.83
Merizo	0	0	1	0	0	0	0	0	0	0	4	156.37
Umatac	0	0	0	0	0	0	0	0	0	0	0	0
Unknown	0	0	0	0	0	0	0	0	0	0	0	-
TOTAL	9	0	3	3	1	5	3	2	2	4	241	131.64

NOTE: Rate = cases per 100,000 population for the specified period.

GUAM ANIMAL DISEASE (ZOONOSES) REPORTSREPORTS RECEIVED FOR THE WEEK ENDING 12/31/2611

None received

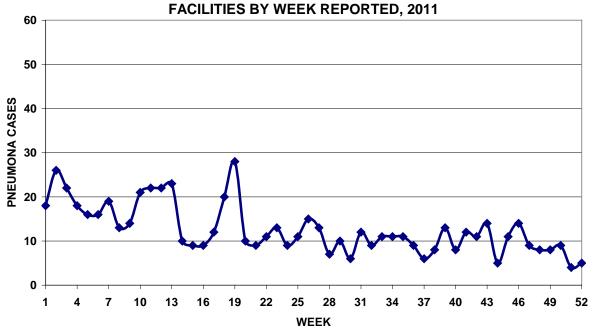
Bureau of Communicable Disease Control Guam Department of Public Health & Social Services

ISLAND-WIDE COMMUNICABLE DISEASE REPORT REPORTS RECEIVED FOR THE WEEK ENDING 12/31/2011

Chlamydia	6
Conjunctivitis	5
E. coli MDR	3
Enterobacter sp. MDR	1
MRSA	9
Streptococcal sore throat	11
Streptococcal disease, other	5
Syphilis	1
Tuberculosis	4
VRE	1

PREVENTIVE MEDICINE DEPARTMENT U.S. NAVAL HOSPITAL GUAM

PNEUMONIA CASES SEEN IN GUAM MILITARY TREATMENT



W.H.O. INFLUENZA A (H5N1) SURVEILLANCE

WHO reports the cumulative number of confirmed human cases and deaths due to avian influenza (H5N1) at : http://www.who.int/csr/disease/avian_influenza/en/index.html. The table below reflects totals provided at this web site as of 9:30 PM, 1/4/2012 Guam-time.

COUNTRY		2004	2005	2006	2007	2008	2009	2010	2011	TOTAL
Azerbaijan	Cases	0	0	8	0	0	0	0	0	8
	Deaths	0	0	5	0	0	0	0	0	5
Bangladesh	Cases	0	0	0	0	1	0	0	2	3
	Deaths	0	0	0	0	0	0	0	0	0
Cambodia	Cases	0	4	2	1	1	1	1	8	18
	Deaths	0	4	2	1	0	0	1	8	16
China	Cases	0	8	13	5	4	7	2	0	40
China	Deaths	0	5	8	3	4	4	1	0	26
Djibouti	Cases	0	0	1	0	0	0	0	0	1
ווטסטונט	Deaths	0	0	0	0	0	0	0	0	0
E 1	Cases	0	0	18	25	8	39	29	37(1)	155(1)
Egypt	Deaths	0	0	10	9	4	4	13	14(1)	54(1)
Indonesia	Cases	0	20	55	42	24	21	9	11	182
	Deaths	0	13	45	37	20	19	7	9	150
Iraq	Cases	0	0	3	0	0	0	0	0	3
	Deaths	0	0	2	0	0	0	0	0	2
Laos	Cases	0	0	0	2	0	0	0	0	2
	Deaths	0	0	0	2	0	0	0	0	2
Myanmar	Cases	0	0	0	1	0	0	0	0	1
	Deaths	0	0	0	0	0	0	0	0	0
Nigeria	Cases	0	0	0	1	0	0	0	0	1
	Deaths	0	0	0	1	0	0	0	0	1
Pakistan	Cases	0	0	0	3	0	0	0	0	3
	Deaths	0	0	0	1	0	0	0	0	1
Thailand	Cases	17	5	3	0	0	0	0	0	25
	Deaths	12	2	3	0	0	0	0	0	17
Turkey	Cases	0	0	12	0	0	0	0	0	12
	Deaths	0	0	4	0	0	0	0	0	4
Viet Nam	Cases	29	61	0	8	6	5	7	0	119
viet inalli	Deaths	20	19	0	5	5	5	2	0	59
TOTAL	Cases	46	98	115	88	44	73	48	58(1)	574(1)
	Deaths	32	43	79	59	33	32	24	31(1)	337(1)

NOTE: Total number of cases includes number of deaths. WHO reports only laboratory-confirmed cases. Figures that have changed since last week's report are noted in **BOLD**, the number of new cases is enclosed ()

