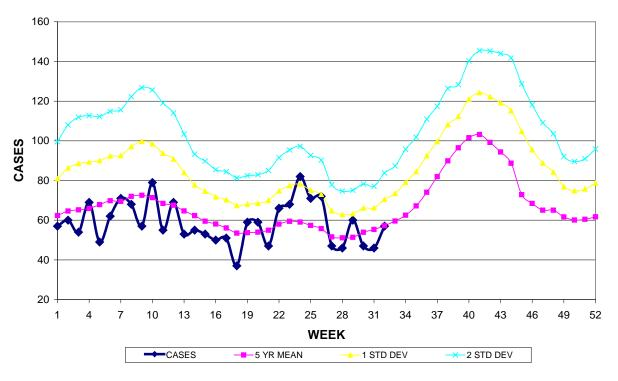
INFECTION CONTROL DEPARTMENT GUAM MEMORIAL HOSPITAL AUTHORITY

GUAM EPIDEMIOLOGY NEWSLETTER

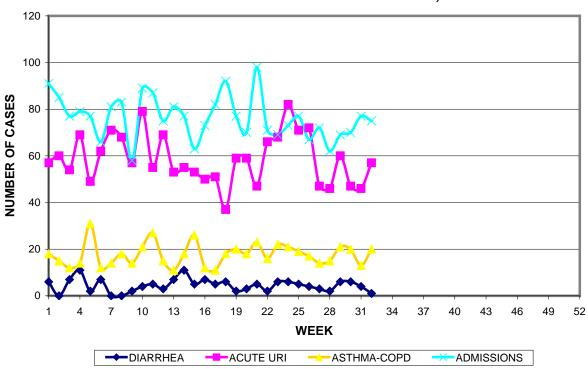
REPORT FOR WEEK ENDING: 8/11/2012 (Reporting week 2012-32) **GUAM REPORTS**

GUAM ACUTE RESPIRATORY INFECTION SURVEILLANCE 2012; GMHA-EMERGENCY DEPARTMENT PATIENTS BY WEEK SEEN



GUAM SYNDROMIC DISEASE SURVEILLANCE

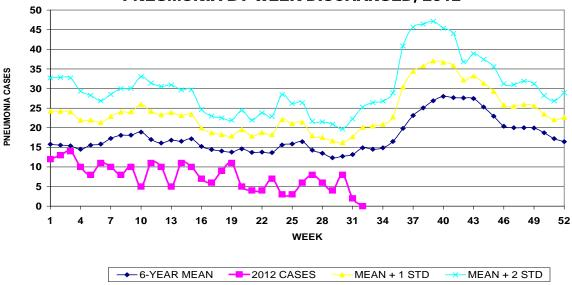
GMHA-ED PATIENT DIAGNOSES BY WEEK, 2012



MEDICAL RECORDS AND INFECTION CONTROL DEPARTMENTS

GUAM MEMORIAL HOSPITAL AUTHORITY

HOSPITAL INPATIENT DISCHARGES WITH A DIAGNOSIS OF PNEUMONIA BY WEEK DISCHARGED, 2012



GUAM SENTINEL PHYSICIAN INFLUENZA SURVEILLANCE

REPORTS OF INFLUENZA OR INFLUENZA-LIKE ILLNESSES RECEIVED FOR THE WEEK ENDING 8/11/2012

No activity – No cases reported by sentinel physicians

(ACTIVITY LEVELS: No activity, Sporadic, Local, Regional, Widespread)

Foreign Quarantine & Enteric Diseases Section Bureau of Communicable Disease Control

Guam Department of Public Health & Social Services

H1N1 INFLUENZA SURVEILLANCE, WEEK 32, 2012 NO CASES OF H1N1 REPORTED FOR WEEK 32

Cumulative 2012: 0 civilian & 0 military cases

INFECTION CONTROL DEPARTMENT GUAM MEMORIAL HOSPITAL AUTHORITY

HOSPITALIZATIONS FOR INFLUENZA A or B BY AGE AND MORBIDITY REPORTING WEEK, 2012

WEEK

AGE	23	24	25	26	27	28	29	30	31	32	TOTAL
0-4											3
5-18											1
19-24											
25-49											1
50-64											
65+											2
TOTAL	0	0	0	0	0	0	0	0	0	0	7

INFECTION CONTROL DEPARTMENT GUAM MEMORIAL HOSPITAL AUTHORITY

GMHA-EMERGENCY DEPARTMENT CLINICAL DIAGNOSES OF INFLUENZA OR FLU-SYNDROME BY WEEK AND PATIENT'S VILLAGE OF RESIDENCE, 2012

(Villages listed geographically from northern-most to southern-most)

WEEK

VILLAGE	23	24	25	26	27	28	29	30	31	32	TOTAL	2012 RATE
Yigo	1	0	0	2	2	1	0	0	2	1	21	91.18
Dededo	6	2	1	1	1	3	2	7	1	2	48	94.43
Tamuning	0	2	1	1	1	1	2	0	1	0	20	93.89
Barrigada	1	2	0	0	3	0	0	0	0	0	7	68.41
Mangilao	2	1	1	0	0	0	2	0	1	1	13	82.57
M-T-M	0	1	2	1	0	0	0	0	0	0	12	173.59
Hagatna	0	0	0	0	1	0	0	0	0	0	2	153.73
Agaña Hts	0	1	0	0	0	0	0	0	0	1	3	64.38
Sinajana	0	0	0	0	1	0	1	1	0	0	3	88.92
Chalan Pago-Ordot	2	0	1	0	2	0	0	0	1	0	15	214.13
Asan-Maina	0	0	0	0	0	0	0	0	0	0	2	80.91
Piti	0	0	0	0	0	0	0	0	0	0	0	0.00
Santa Rita	0	0	0	0	0	0	0	0	0	0	3	33.82
Agat	0	1	1	0	0	0	2	1	0	0	7	104.65
Yona	1	1	1	0	0	1	0	1	0	0	8	104.33
Talofofo	0	0	0	0	0	0	0	1	0	0	3	78.91
Inarajan	0	0	0	0	0	0	0	0	0	0	5	138.54
Merizo	0	0	1	0	0	0	0	0	0	0	2	78.19
Umatac	0	0	0	0	0	0	0	0	0	0	3	285.99
Tourist	0	0	1	0	0	0	0	1	0	0	2	
Unknown	0	0	0	0	0	0	0	0	1	0	1	
TOTAL	13	10	10	5	11	8	9	12	7	5	181	98.86

NOTE: Rate = cases per 100,000 population for the specified period.

GUAM ANIMAL DISEASE (ZOONOSES) REPORTS

REPORTS RECEIVED FOR THE WEEK ENDING 8/11/2012

Anaplasmosis – 4 canine cases

Bureau of Communicable Disease Control

Guam Department of Public Health & Social Services

ISLAND-WIDE COMMUNICABLE DISEASE REPORT REPORTS RECEIVED FOR THE WEEK ENDING 8/11/2012

AIDS	2
Chickenpox	1
Chlamydia trachomatis	42
Conjunctivitis	2
Gonorrhea	5
Hepatitis B	1
Hepatitis C	1
Influenza A	1
Influenza B	1
Influenza (untyped)	6
MRSA	5
Streptococcal sore throat	6
Streptococcal disease, other	1

PREVENTIVE MEDICINE DEPARTMENT U.S. NAVAL HOSPITAL GUAM

PNEUMONIA CASES SEEN IN GUAM MILITARY TREATMENT FACILITIES BY WEEK REPORTED, 2012



REGIONAL NEWS - Dengue Fever Update, Yap State, FSM

With the onset of the rainy season in Yap State, there has been a resurgence of dengue fever cases there on both the main island and in the outer islands. From May 1 to August 6, 2012, a

total of 161 cases that met the clinical definition of dengue were reported. Of these cases, 100 were from Yap proper and the remaining 61 were reported from neighbor island dispensaries. Although mosquito fumigation is being conducted in Yap proper and the outer islands, the Yap Department of Health Services continues to encourage cleanup activities as environmental sanitation is still the best measure for preventing mosquito breeding and the subsequent transmission of dengue or other mosquito-borne viruses.

Source: Yap State Briefs, 8/9/12

W.H.O. INFLUENZA A (H5N1) SURVEILLANCE

WHO reports the cumulative number of confirmed human cases and deaths due to avian influenza (H5N1) at : http://www.who.int/csr/disease/avian_influenza/en/index.html. The table below reflects totals provided at this web site as of 8:00 PM, 8/15/2012, Guam-time.

COUNTRY		2004	2005	2006	2007	2008	2009	2010	2011	2012	TOTAL
Azerbaijan	Cases	0	0	8	0	0	0	0	0	0	8
Azerbaijan	Deaths	0	0	5	0	0	0	0	0	0	5
Panaladash	Cases	0	0	0	0	1	0	0	2	3	6
Bangladesh	Deaths	0	0	0	0	0	0	0	0	0	0
Cambodia	Cases	0	4	2	1	1	1	1	8	3	21
	Deaths	0	4	2	1	0	0	1	8	3	19
China	Cases	0	8	13	5	4	7	2	1	2	43
Cillia	Deaths	0	5	8	3	4	4	1	1	1	28
Djibouti	Cases	0	0	1	0	0	0	0	0	0	1
Djibouti	Deaths	0	0	0	0	0	0	0	0	0	0
Egypt	Cases	0	0	18	25	8	39	29	38	10	168
Едурі	Deaths	0	0	10	9	4	4	13	15	5	60
Indonesia	Cases	0	20	55	42	24	21	9	12	8(1)	191(1)
illuollesia	Deaths	0	13	45	37	20	19	7	10	8(1)	159(1)
Iraq	Cases	0	0	3	0	0	0	0	0	0	3
пач	Deaths	0	0	2	0	0	0	0	0	0	2
Laos	Cases	0	0	0	2	0	0	0	0	0	2
Laos	Deaths	0	0	0	2	0	0	0	0	0	2
Myanmar	Cases	0	0	0	1	0	0	0	0	0	1
	Deaths	0	0	0	0	0	0	0	0	0	0
Nigeria	Cases	0	0	0	1	0	0	0	0	0	1
Nigeria	Deaths	0	0	0	1	0	0	0	0	0	1
Pakistan	Cases	0	0	0	3	0	0	0	0	0	3
1 akistan	Deaths	0	0	0	1	0	0	0	0	0	1
Thailand	Cases	17	5	3	0	0	0	0	0	0	25
Inanana	Deaths	12	2	3	0	0	0	0	0	0	17
Turkey	Cases	0	0	12	0	0	0	0	0	0	12
Turkey	Deaths	0	0	4	0	0	0	0	0	0	4
Viet Nam	Cases	29	61	0	8	6	5	7	0	4	123
VICTIVALII	Deaths	20	19	0	5	5	5	2	0	2	61
TOTAL	Cases	46	98	115	88	44	73	48	61	30(1)	608(1)
1 1 () 1 🛆 1	Deaths	32	43	79	59	33	32	24	34	19(1)	359(1)

NOTE: Total number of cases includes number of deaths. WHO reports only laboratory-confirmed cases. Figures that have changed since last week's report are noted in **BOLD**, the number of new cases is enclosed ()