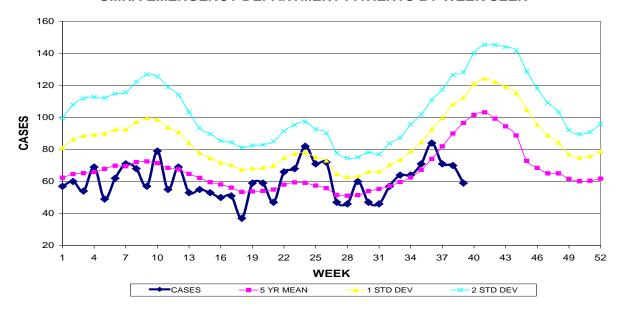
### INFECTION CONTROL DEPARTMENT GUAM MEMORIAL HOSPITAL AUTHORITY

### GUAM EPIDEMIOLOGY NEWSLETTER

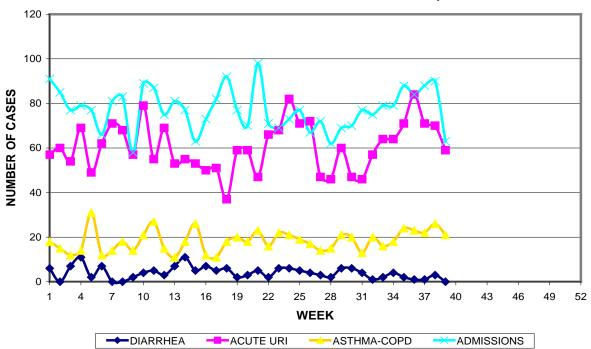
REPORT FOR WEEK ENDING: 9/29/2012 (Reporting week 2012-39) **GUAM REPORTS** 

#### **GUAM ACUTE RESPIRATORY INFECTION SURVEILLANCE 2012; GMHA-EMERGENCY DEPARTMENT PATIENTS BY WEEK SEEN**

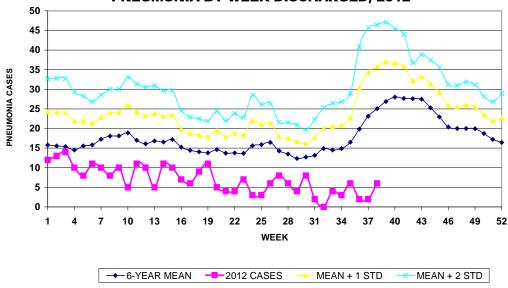


#### GUAM SYNDROMIC DISEASE SURVEILLANCE

### **GMHA-ED PATIENT DIAGNOSES BY WEEK, 2012**



## HOSPITAL INPATIENT DISCHARGES WITH A DIAGNOSIS OF PNEUMONIA BY WEEK DISCHARGED, 2012



### **GUAM SENTINEL PHYSICIAN INFLUENZA SURVEILLANCE**

REPORTS OF INFLUENZA OR INFLUENZA-LIKE ILLNESSES RECEIVED FOR THE WEEK ENDING 9/29/2012

No activity - No cases reported by sentinel physicians
(ACTIVITY LEVELS: No activity, Sporadic, Local, Regional, Widespread)

Foreign Quarantine & Enteric Diseases Section Bureau of Communicable Disease Control

**Guam Department of Public Health & Social Services** 

H1N1 INFLUENZA SURVEILLANCE, WEEK 39, 2012 NO CASES OF H1N1 REPORTED FOR WEEK 39

Cumulative 2012: 0 civilian & 0 military cases

INFECTION CONTROL DEPARTMENT GUAM MEMORIAL HOSPITAL AUTHORITY

# HOSPITALIZATIONS FOR INFLUENZA A or B BY AGE AND MORBIDITY REPORTING WEEK, 2012

### **WEEK**

AGE	30	31	32	33	34	35	36	37	38	39	TOTAL
0-4								1	1		5
5-18											1
19-24											
25-49											1
50-64											
65+											2
TOTAL	0	0	0	0	0	0	0	1	1	0	9

### INFECTION CONTROL DEPARTMENT GUAM MEMORIAL HOSPITAL AUTHORITY

# GMHA-EMERGENCY DEPARTMENT CLINICAL DIAGNOSES OF INFLUENZA OR FLU-SYNDROME BY WEEK AND PATIENT'S VILLAGE OF RESIDENCE, 2012

(Villages listed geographically from northern-most to southern-most)

#### WEEK

WEEK												
VILLAGE	30	31	32	33	34	35	36	37	38	39	TOTAL	2012 RATE
Yigo	0	2	1	1	1	1	2	1	1	0	28	121.58
Dededo	7	1	2	6	4	1	3	1	2	4	69	135.75
Tamuning	0	1	0	1	0	4	0	0	1	1	27	126.75
Barrigada	0	0	0	0	0	1	2	1	0	1	12	117.28
Mangilao	0	1	1	1	1	2	0	1	1	0	19	120.67
M-T-M	0	0	0	0	0	0	0	0	0	0	12	173.59
Hagatna	0	0	0	1	0	1	0	0	1	0	5	384.32
Agaña Hts	0	0	1	0	1	0	0	1	0	0	5	107.30
Sinajana	1	0	0	0	0	0	1	0	0	1	5	148.19
Chalan Pago- Ordot	0	1	0	0	0	0	0	0	0	0	15	214.13
Asan-Maina	0	0	0	0	0	0	0	0	0	0	2	80.91
Piti	0	0	0	0	0	0	0	0	0	0	0	0.00
Santa Rita	0	0	0	0	1	0	0	1	0	1	6	67.64
Agat	1	0	0	1	0	0	0	1	3	1	13	194.35
Yona	1	0	0	3	0	0	0	3	1	1	16	208.66
Talofofo	1	0	0	0	0	1	0	0	1	0	5	131.51
Inarajan	0	0	0	0	0	0	0	0	0	0	5	138.54
Merizo	0	0	0	0	0	0	1	0	0	0	3	117.28
Umatac	0	0	0	0	0	0	0	0	0	0	3	285.99
Tourist	1	0	0	0	0	0	0	0	0	0	2	
Unknown	0	1	0	0	0	0	0	0	0	0	1	
TOTAL	12	7	5	14	8	11	9	10	11	10	254	138.74

NOTE: Rate = cases per 100,000 population for the specified period.

### **GUAM ANIMAL DISEASE (ZOONOSES) REPORTS**

REPORTS RECEIVED FOR THE WEEK ENDING 9/27/2012

Anaplasmosis – 1 canine, Babesiosis – 1 canine

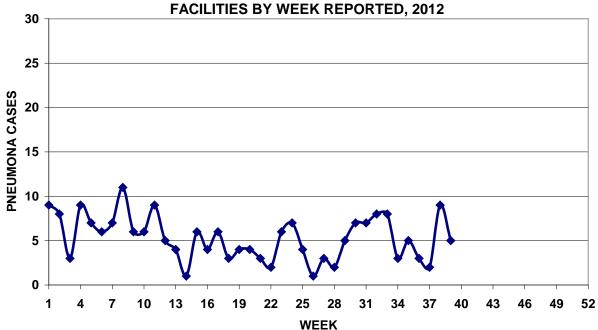
### Bureau of Communicable Disease Control

# Guam Department of Public Health & Social Services ISLAND-WIDE COMMUNICABLE DISEASE REPORT REPORTS RECEIVED FOR THE WEEK ENDING 9/29/2012

Campylobacter sp.	1
Chlamydia trachomatis	6
Conjunctivitis	6
Gonorrhea	2
MRSA	8
Streptococcal sore throat	5

### PREVENTIVE MEDICINE DEPARTMENT U.S. NAVAL HOSPITAL GUAM

### PNEUMONIA CASES SEEN IN GUAM MILITARY TREATMENT



0

### W.H.O. INFLUENZA A (H5N1) SURVEILLANCE

WHO reports the cumulative number of confirmed human cases and deaths due to avian influenza (H5N1) at : <a href="http://www.who.int/csr/disease/avian\_influenza/en/index.html">http://www.who.int/csr/disease/avian\_influenza/en/index.html</a>. The table below reflects totals provided at this web site as of 10:00 AM, 10/4/2012, Guam-time.

COUNT	RY	2004	2005	2006	2007	2008	2009	2010	2011	2012	TOTAL
Azorbaijan	Cases	0	0	8	0	0	0	0	0	0	8
Azerbaijan	Deaths	0	0	5	0	0	0	0	0	0	5
Bangladesh	Cases	0	0	0	0	1	0	0	2	3	6
	Deaths	0	0	0	0	0	0	0	0	0	0
Cambodia	Cases	0	4	2	1	1	1	1	8	3	21
	Deaths	0	4	2	1	0	0	1	8	3	19
China	Cases	0	8	13	5	4	7	2	1	2	43
China	Deaths	0	5	8	3	4	4	1	1	1	28
Diibauti	Cases	0	0	1	0	0	0	0	0	0	1
Djibouti	Deaths	0	0	0	0	0	0	0	0	0	0
Egypt	Cases	0	0	18	25	8	39	29	38	10	168
Egypt	Deaths	0	0	10	9	4	4	13	15	5	60
Indonesia	Cases	0	20	55	42	24	21	9	12	8	191
illuonesia	Deaths	0	13	45	37	20	19	7	10	8	159
Iraq	Cases	0	0	3	0	0	0	0	0	0	3
	Deaths	0	0	2	0	0	0	0	0	0	2
Lage	Cases	0	0	0	2	0	0	0	0	0	2
Laos	Deaths	0	0	0	2	0	0	0	0	0	2
Myanmar	Cases	0	0	0	1	0	0	0	0	0	1
	Deaths	0	0	0	0	0	0	0	0	0	0
Nigeria	Cases	0	0	0	1	0	0	0	0	0	1
	Deaths	0	0	0	1	0	0	0	0	0	1
Pakistan	Cases	0	0	0	3	0	0	0	0	0	3
Pakistali	Deaths	0	0	0	1	0	0	0	0	0	1
Thailand	Cases	17	5	3	0	0	0	0	0	0	25
Tilalialiu	Deaths	12	2	3	0	0	0	0	0	0	17
Turkey	Cases	0	0	12	0	0	0	0	0	0	12
	Deaths	0	0	4	0	0	0	0	0	0	4
Viet Nam	Cases	29	61	0	8	6	5	7	0	4	123
viet ivam	Deaths	20	19	0	5	5	5	2	0	2	61
TOTAL	Cases	46	98	115	88	44	73	48	61	30	608
NOTE: Total and	Deaths	32	43	79	59	33	32	24	34	19	359

NOTE: Total number of cases includes number of deaths. WHO reports only laboratory-confirmed cases. Figures that have changed since last week's report are noted in **BOLD**, the number of new cases is enclosed ( )